
143 Supreme Series

Custom Style and Quality Performance



HomeCraft

WINDOWS

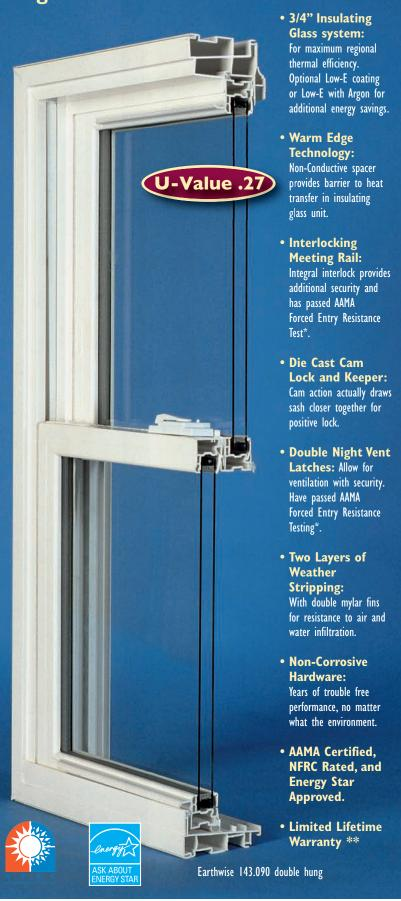


(919) 231-7181 • HomeCraftWindows.com

Engineered Features You Can Expect

Double-Hung Window Features and Benefits

- Fusion Welded
 Frame and Sash:
 Provides an impenetrable
 barrier to air and water
 penetration and the
 utmost in strength and
 integrity.
- Unique Cove Mold Look: Offers a more traditional wood window exterior appearance.
- 5°Positive Sloped Sill: Provides water runoff, even in driving rain.
- Deeply Pocketed Head: With weather stripping to resist air infiltration.
- Heavy Walled Construction:
 For increased strength and stability.
- Constant Force Balance System: Provides smooth and maintenance free operation of sash.
- New soft curved sash design: Looks more like traditional wood window sash.
- Attractive Integral Lift rail: Provides easy sash operation.
- Dual Tilt In Sashes: Both sashes tilt in for easy cleaning.
- Recessed-in Tilt Latches: Color matched low profile latches for a neat appearance.
- Sunshield® Vinyl:
 An advanced vinyl window material with a proven weather beating formula.



Efficiently Beautiful

The 143 Supreme Series double hung window is designed to enhance your home's appearance while increasing its comfort level. The unique cove mold look of the welded master frame offers a more traditional wood window exterior appearance. The low profile sloped sill maximizes rain runoff. The new soft curved welded sash design provides a classic "wood like" interior



appearance while allowing maximum glass viewing. The engineered channels allow for dual layers of weather stripping to minimize air infiltration. Efficient "Warm Edge" insulated glass maximizes



energy performance and minimizes unwanted sound transmission, reducing not only heating and cooling bills, but also outside noise. And finally add the natural beauty of the maintenance free finish of Sunshield® vinyl, which retains its sheen year after year.

The 143 Supreme Series... A Statement to Beauty

Custom Choices

Choose from a variety of styles that will add brightnéss and beauty to your home. Add side lites, custom transoms and decorative grids to express your unique taste and your homes' architectural style.

Each window is custom made to fit specific window openings and decors.

Your Choice of Options

- High Performance soft coat LoE²/Argon Glass.
- **UV Blocking Glass**
- Easy Cleaning Glass
- Half screens standard; full screens also available.
- Companion Architectural Shapes.

2 Lite & 3 Lite Sliders

- Sashes lift out for easy cleaning. But for added security, only lift out from the inside.
- Heavy duty tandem brass rollers allow for easy operation.
- Independent weep holes for excellent drainage.
- Sashes have equal-size glass for an appealing appearance. (2 lite only)

Color Choices

- Standard Solid Ivory White
- Optional Desert Tan






Double-Hung and Transom Windows Bring added height and light to any



2 & 3 Lite Sliders Create a custom look for a special room




Sliding Patio Door Create light and inspirational views in your living space



Slider Windows A great choice when space is at a premium



Combination Windows Dramatically emphasize the living space



Picture Window Walls Offers maximum viewing area and opens the room to the outside beauty

The 143 Supreme Series...Setting the Standard in Windows

Duralite[™] To ensure your home will be comfortable during the intense heat of summer and the frigid winds of winter upgrade your new windows and doors to our high performance glass package with Duralite[™].

Duralite™ Spacer System

- · Lowest conductivity warm edge spacer
- · Improved condensation resistance
- Superior argon gas retention
- · Unique patented design
- Exceeds ENERGY STAR requirements



Optional Glass Packages

Insulating glass maintains comfort, saves energy, and reduces outside noise. 143 Supreme Series Window System insulating glass is made with the following high quality elements.


- Optional Low E Glass with Argon gas
- Optional Double Strength Glass
- Optional Tempered Safety Glass
- Standard Warm Edge Spacer

Superior Energy Savings Performance with Harmony Series

Compare and Save

Harmony Series Double Hung U-Value .27 R-Value 4

Superior energy savings and thermal performance of .27 U-factor exceeds all NFRC and ENERGY STAR requirements.









Comfort

Choosing windows for your home requires consideration of the light and ventilation desired; both the interior and exterior appearance; the ease with which you can maintain, clean and use everyday; plus their energy performance and sound protection. The 143 Supreme Series Window System can satisfy all of these requirements but, most of all our windows are designed and built to enhance the comfort and value that you associate with your home.

Value

The 143 Supreme Series Window System represents state of the art design in window systems, among the most advanced in the industry. We offer styles and options to fit any architectural requirements — both contemporary and classic. We build to a quality level achieved from years of experience and back it with our Lifetime Limited Warranty.



3048 Barrow Drive • Raleigh, NC 27616

(919) 231-7181 homecraftwindows.com











"We proudly install Earthwise Windows"

Authorized Dealer: